

http://atx-led.com

Low Voltage Ceiling Box – 4 inch

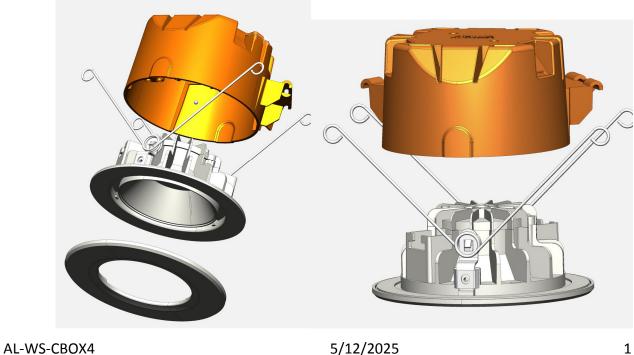
> **UL** Listed E511129

Mounting for: WiFi Access Points **Smoke Detectors** 


Cameras

SWITCH

## Longer tabs for faster installation on Truss ceilings



## Product Description - Ceiling Mount Box



This device solves 3 requirements for Code Compliant installation of Low Voltage devices in ceilings

- a) All wires inside Junction boxes
- b) Mechanical support by the rafters not the sheetrock
- c) Fire rated UL94V-0 polycarbonate material

It also solves problems in other ways

- a) Built in depth guide eliminates pre-installation depth measurement
- b) Allows hole cutting, tape, float, paint to be done by the sheetrock team before installing the lights
- c) Allows super fast trim installation
- d) Positions low voltage wire above sheetrock to avoid damage
- e) Marks the source and destination of the wires

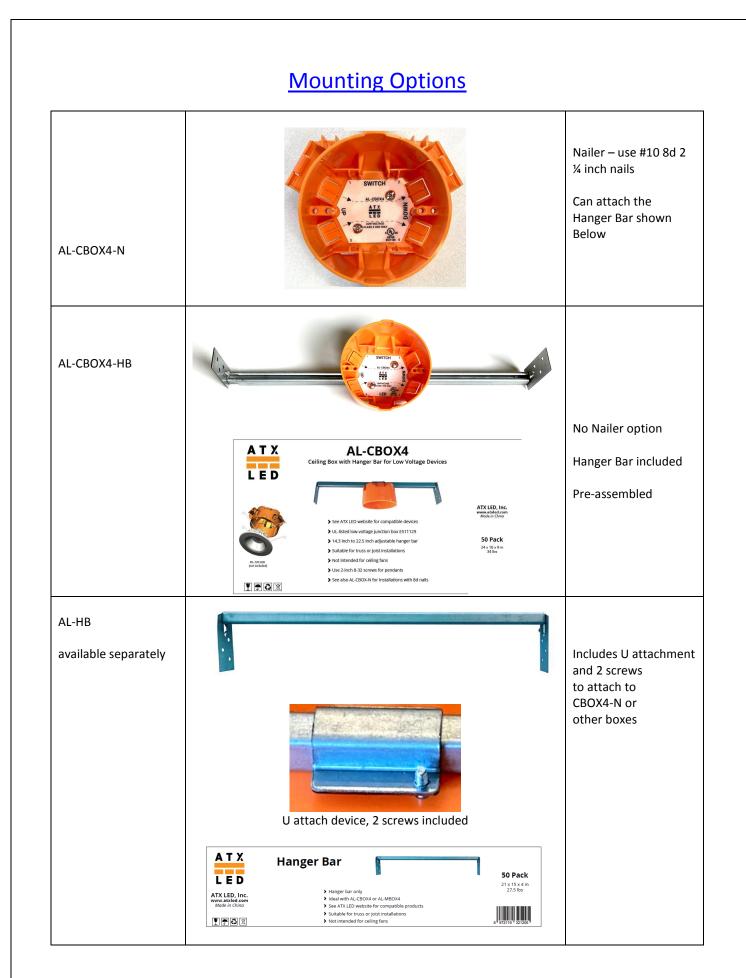
## **UL Listed**

UL 2269 listed with file E511129 as a stand alone 'Signaling Cable Outlet Box'. It is also listed under File E522252 as an accessory to the DL-120 LED fixture, and under ETL E5004252 as an accessory to the P023R6 LED fixture family.


### **Dimensions**

2 ¼ inch deep, 4 inches diameter, suitable for truss spacing of 14 to 24 inches. Holes are provided for accessories at standard 4-0 box spacing for 8-32 screws. V-Springs protrude to the back to a total depth of 3 ¾ inches from the face off the Sheetrock

AL-WS-CBOX4



AL-WS-CBOX4





Truss Installation

Beam installation


# Compatible Fixtures

Model	type	Note
AL-WS-R@R	Work light	Temporary Lighting
DL-120	Downlight for tall ceilings	Brightest downlight, spot source
DL-125	Gimbal downlight	Can be adjusted for angle
P023R6	Puck Downlight	Best for low ceilings
P023R6-M	Puck Downlight	Motion sensing
P023R6-48v	Puck Downlight	For On/Off switch projects

P023R6-S and P023R6-F are not compatible

## Wiring Examples





AL-WS-CBOX4

## Ready@Rough Work Lights

Because the ATX LED family operates at low voltage – you can provide light in your projects at Rough – and not wait until trim. Our R@R family of products provides light immediately, which is replaced by the final project lighting at trim.



## Carton of 50



AL-WS-CBOX4